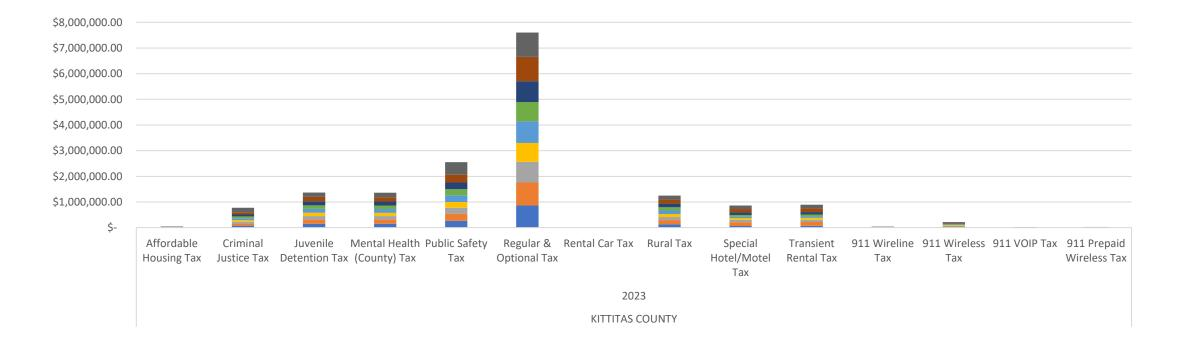
Finance Committee Revenue and Statistics Packet

October 17th, 2023

Kittitas County Treasurer's Office

Kittitas County (Unincorporated) Sales Tax Collections by Type January to September 2023



Month: 9 8 7 6 5 4 3 2 1

Kittitas County (Unincorporated) Sales Tax Collections by Type – 2023 Data

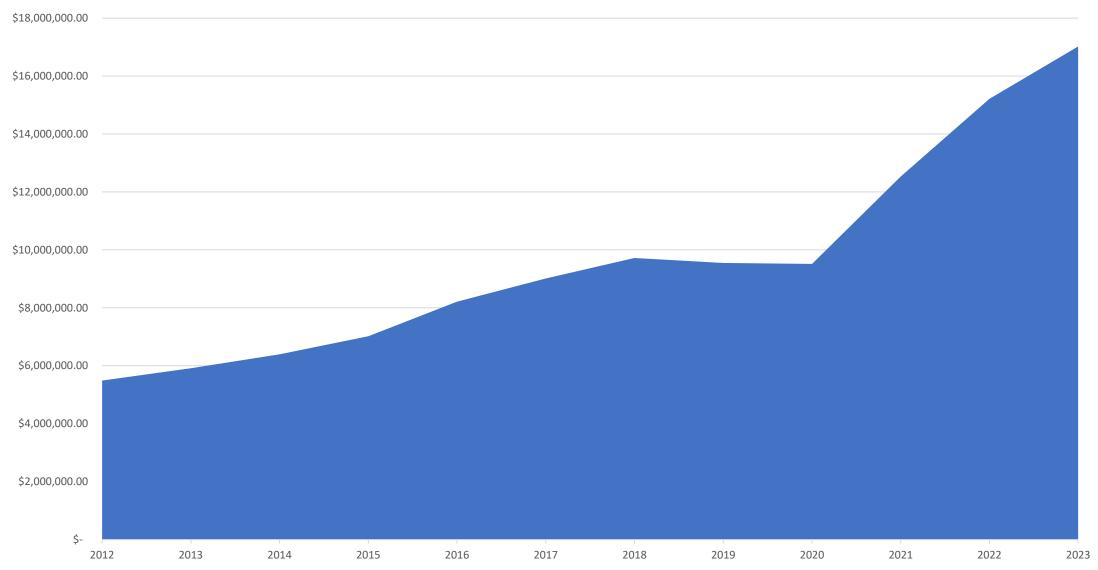
Sum of Distribution	Col	umn Labels 💌]																	
Row Labels	T	1		2		3		4		5		6		7		8		9	Gra	and Total
E KITTITAS COUNTY	\$	1,812,381.66	\$2	2,093,405.32	\$:	1,698,643.69	\$1	L, 570,786.0 9	\$:	1,765,707.80	\$:	1,638,868.64	\$:	1,828,302.02	\$2	2,163,614.70	\$2	2,447,287.26	\$:	L7,018,997.18
	\$	1,812,381.66	\$2	2,093,405.32	\$:	1,698,643.69	\$1	L, 570,786.0 9	\$:	1,765,707.80	\$:	1,638,868.64	\$:	1,828,302.02	\$2	2,163,614.70	\$ 2	2,447,287.26	\$:	17,018,997.18
Affordable Housing Tax	\$	-	\$	-	\$	-	\$	-	\$	-	\$	-	\$	13,235.04	\$	15,374.20	\$	15,374.20	\$	43,983.44
Criminal Justice Tax	\$	76,209.31	\$	82,922.14	\$	67,564.73	\$	65,519.30	\$	75,327.82	\$	69,779.75	\$	77,195.46	\$	86,808.45	\$	172,682.99	\$	774,009.95
Juvenile Detention Tax	\$	152,028.97	\$	165,420.20	\$	134,783.98	\$	130,703.77	\$	150,270.24	\$	139,202.80	\$	153,560.52	\$	172,683.11	\$	172,683.11	\$	1,371,336.70
Mental Health (County) Tax	\$	150,864.12	\$	165,137.06	\$	133,837.18	\$	128,449.18	\$	150,122.49	\$	137,183.18	\$	152,732.25	\$	172,064.47	\$	172,064.47	\$	1,362,454.40
Public Safety Tax	\$	262,507.21	\$	284,644.68	\$	231,706.85	\$	223,496.79	\$	259,307.92	\$	238,660.31	\$	262,772.93	\$	296,697.03	\$	494,495.05	\$	2,554,288.77
Regular & Optional Tax	\$	861,584.48	\$	902,380.38	\$	802,516.04	\$	737,434.04	\$	840,734.75	\$	747,038.93	\$	814,391.49	\$	948,837.29	\$	948,837.29	\$	7,603,754.69
Rental Car Tax	\$	-	\$	-	\$	-	\$	-	\$	-	\$	-	\$	-	\$	-			\$	-
Rural Tax	\$	136,687.05	\$	158,742.46	\$	121,734.51	\$	117,943.71	\$	135,414.54	\$	126,538.46	\$	139,455.77	\$	156,484.26	\$	156,484.26	\$	1,249,485.02
Special Hotel/Motel Tax	\$	68,147.23	\$	148,717.40	\$	84,815.05	\$	66,731.36	\$	57,897.05	\$	72,249.27	\$	88,721.27	\$	138,292.33	\$	138,292.33	\$	863,863.29
Transient Rental Tax	\$	71,395.79	\$	151,629.54	\$	88,557.63	\$	69,338.49	\$	61,057.87	\$	75,166.24	\$	92,812.91	\$	142,274.77	\$	142,274.77	\$	894,508.01
911 Wireline Tax	\$	4,381.15	\$	3,995.71	\$	4,194.29	\$	4,239.08	\$	4,298.08	\$	3,941.09	\$	3,984.06	\$	4,140.68	\$	4,140.68	\$	37,314.82
911 Wireless Tax	\$	24,117.79	\$	25,256.38	\$	24,275.49	\$	22,146.20	\$	26,927.86	\$	24,264.14	\$	24,986.59	\$	25,315.89	\$	25,315.89	\$	222,606.23
911 VOIP Tax	\$	2,068.40	\$	2,063.18	\$	2,215.12	\$	2,147.31	\$	2,483.73	\$	2,521.42	\$	2,186.31	\$	2,289.01	\$	2,289.01	\$	20,263.49
911 Prepaid Wireless Tax	\$	2,390.16	\$	2,496.19	\$	2,442.82	\$	2,636.86	\$	1,865.45	\$	2,323.05	\$	2,267.42	\$	2,353.21	\$	2,353.21	\$	21,128.37
Grand Total	\$	1,812,381.66	\$2	2,093,405.32	\$	1,698,643.69	\$1	L, 570,786.0 9	\$	1,765,707.80	\$	1,638,868.64	\$:	1,828,302.02	\$2	2,163,614.70	\$2	2,447,287.26	\$:	17,018,997.18

YoY Analysis

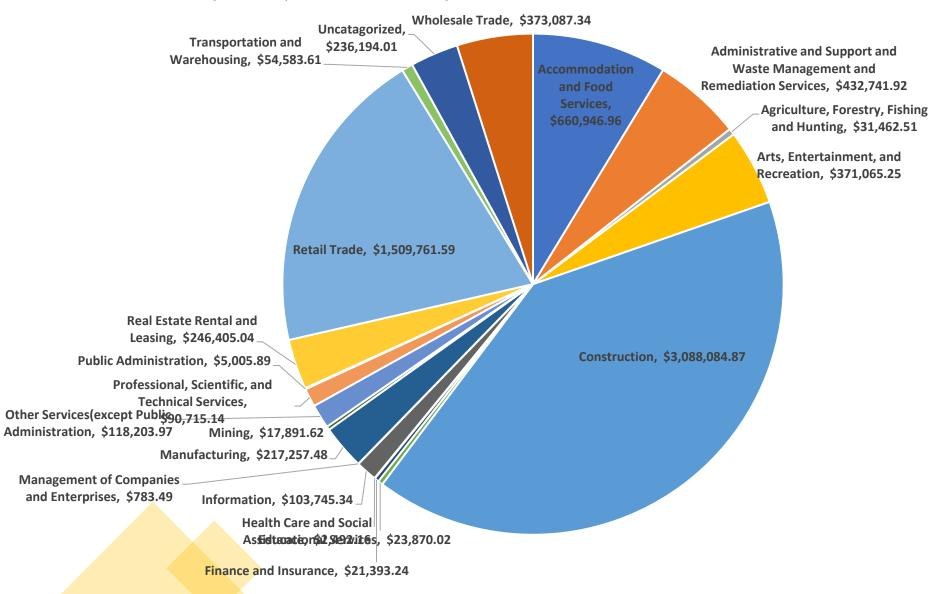
January to September Remittance

YoY Analysis	2019	2020	2021	2022	2023
-					
Regular and Optional	0.54%	1.88%	27.71%	21.27%	7.16%
Rural Tax	4.46%	3.00%	23.71%	13.98%	5.75%
Hotel/Motel	14.86%	-12.59%	90.56%	11.55%	-2.35%
Transient Rental	30.43%	-12.65%	91.10%	11.85%	0.75%
Public Safety Tax	-16.33%	-0.43%	23.18%	15.74%	14.08%
Juvenile Detention	4.31%	0.02%	23.83%	13.94%	5.31%
Criminal Justice Tax	-22.26%	0.78%	23.15%	11.84%	16.40%
911 Wireline Tax	-7.74%	-8.89%	-6.74%	-8.85%	-13.02%
911 Wireless Tax	3.01%	4.99%	6.91%	4.53%	5.37%
911 VOIP	3.98%	37.98%	-17.32%	27.59%	0.90%
Total Sale Tax Revenue	-2.41%	-0.34%	32.69%	16.85%	7.44%

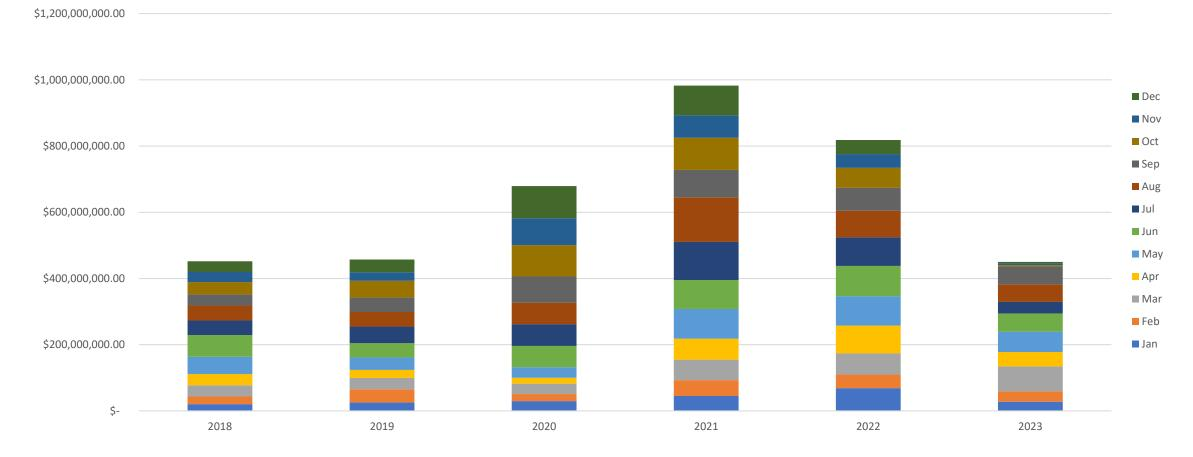
Total Sales Tax Growth- Unincorporated Kittitas County



2023 Regular and Optional Revenue by Sector - as of September 30th, 2023 Kittitas County Unincorperated Revenue Only



Kittitas County (Unincorporated) Sale Price Data 2019- September 30th, 2023

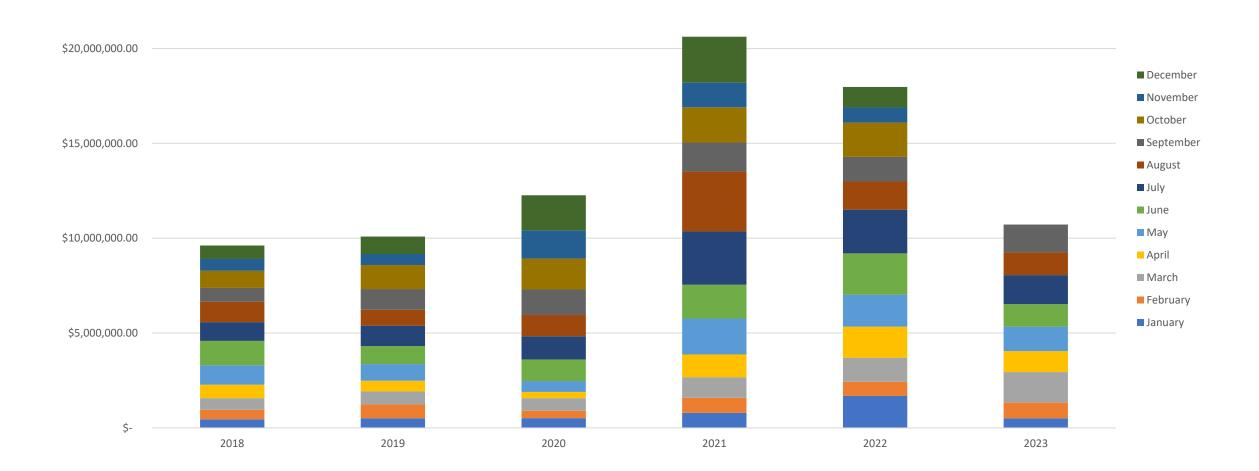


Row Labels	J Sum	of OriginalSalePrice	YoY Analysis	Points of Interest:
± 2018	\$	352,067,629.00		
•• 2019	\$	342,297,315.00	-2.78%	
•• 2020	\$	405,976,738.00	18.60%	Sales over \$10MM
•• 2021	\$	728,178,780.00	79.36%	
• 2022	\$	674,500,384.00	-7.37%	of sales over the last
•• 2023	\$	436,138,483.00	-35.34%	5 years.
Grand Total	\$	2,939,159,329.00		

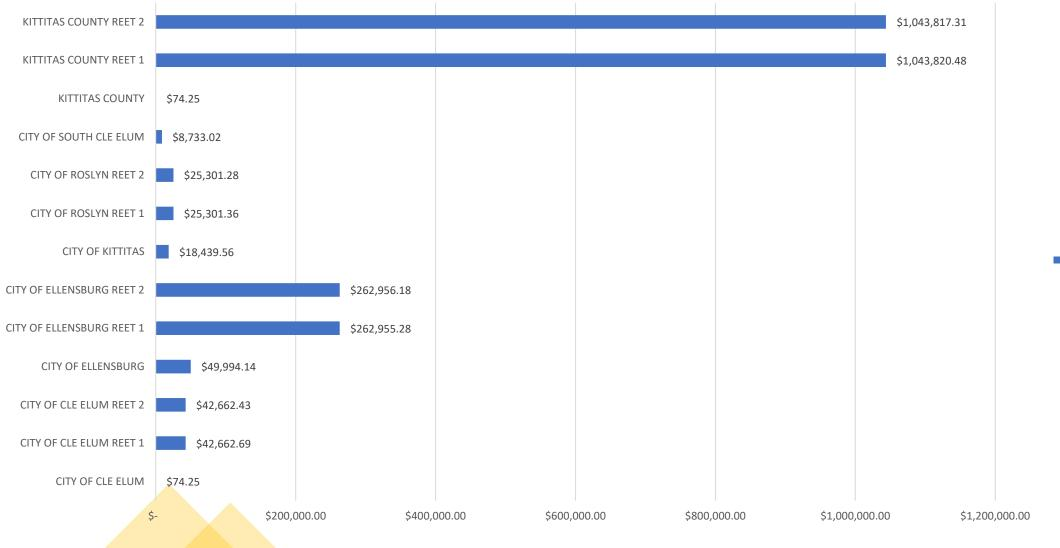
Sale Date	Orig	jinalSale Price	Parcels	Grantor	Grantee
6/25/2018	\$	25,618,649.00	15	CLP SNOQUALMIELLC	SKI LIFTS INC
2/28/2019	\$	21,852,000.00	1	CAMPUS CREST	AIRPORT ROAD HOUSING LP
7/1/2021	\$	41,264,875.00	1	AIRPORT ROAD HOUSING LP	HRA VERGE OWNER LLC
8/4/2021	\$	43,031,167.00	198	NEW SUNCADIA LLC	SUNCADIA RESORT LLC
1/13/2022	\$	14,520,000.00	18	FRPP PHASE I LLC	SKYLINE RIDGE LLC
3/2/2023	\$	21,600,000.00	71	SPRINGWOOD RANCH CORPORATION	THE TRUST FOR PUBLIC LAND

Total REET Collections 2018-September 2023

\$25,000,000.00

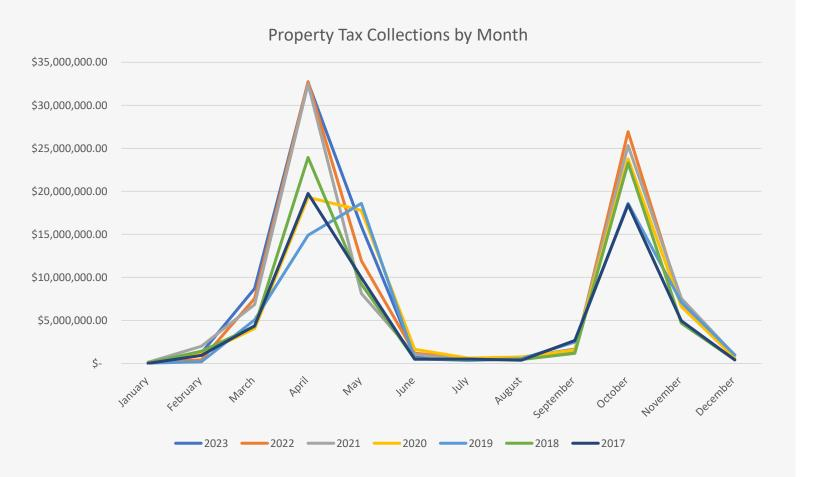


Local REET Collection January through September 30th, 2023

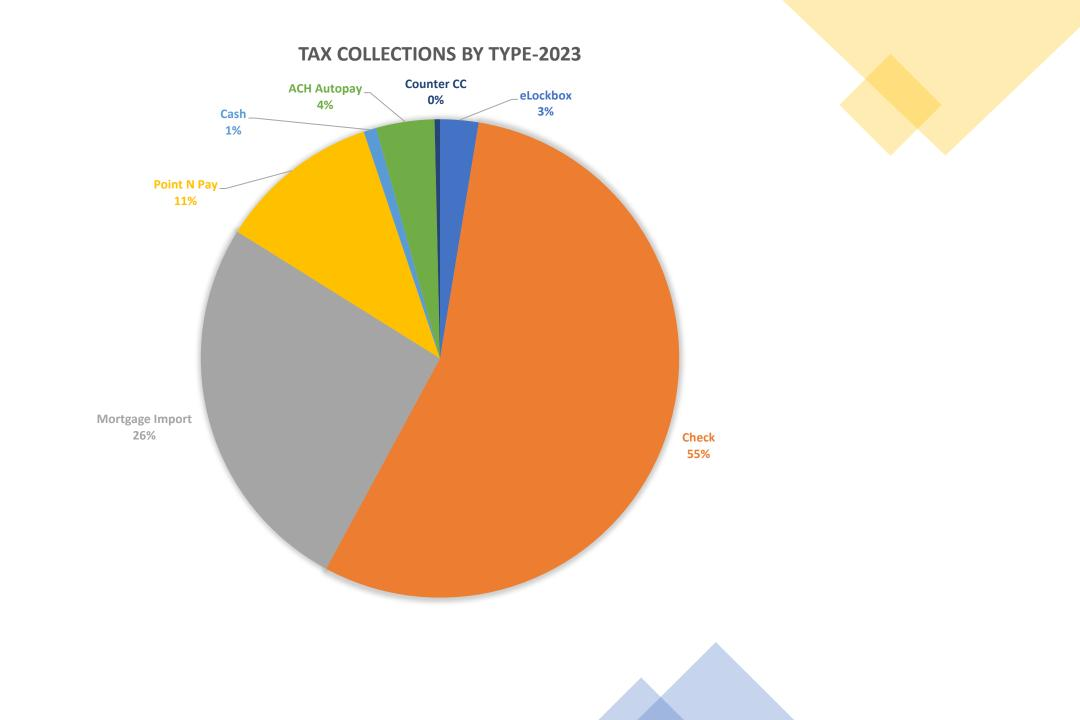




Property Tax Collections

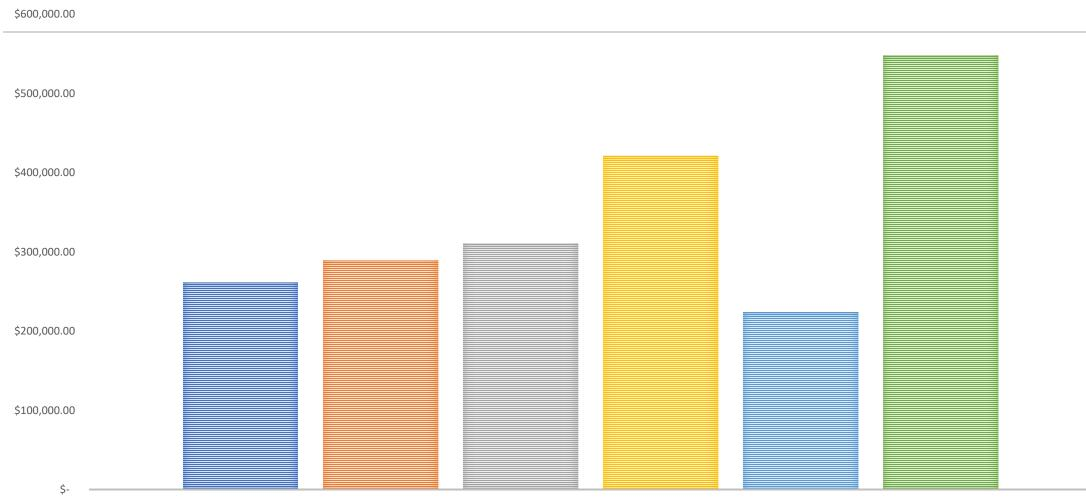


- 2023 Outstanding Levy amount (as of September 30th, 2023)- \$41MM
- 60% of collections have been received for 2023 which is in line with historical collection rates.
- Collections began picking up again in mid-September and continue to grow daily through the month of October.

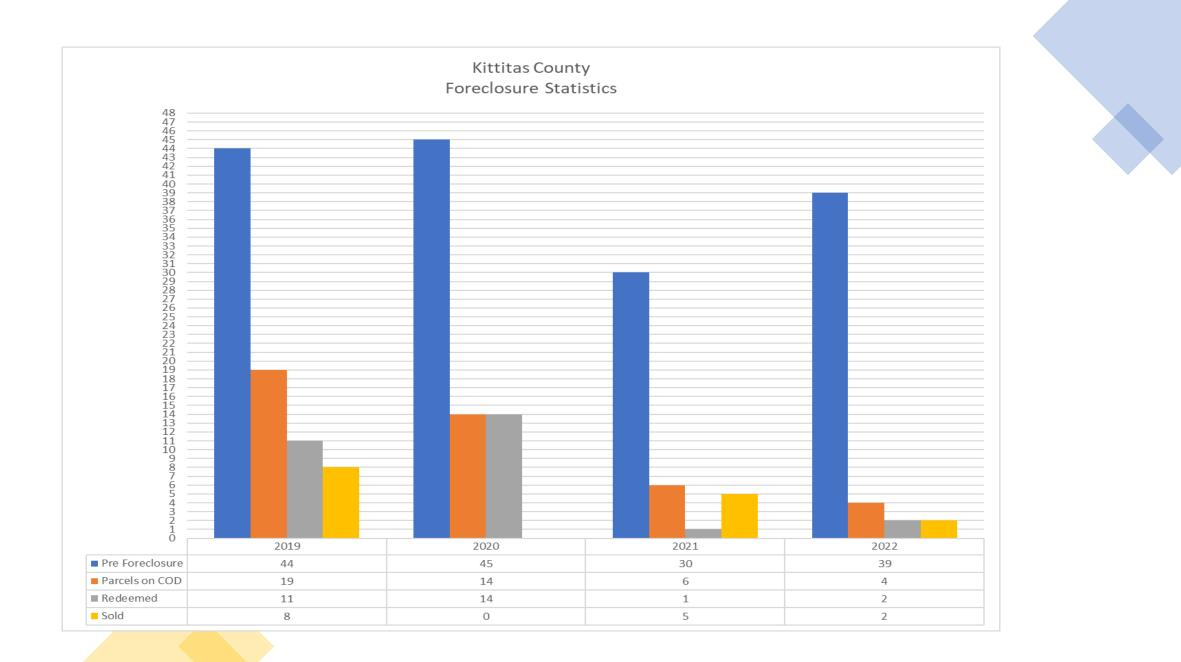


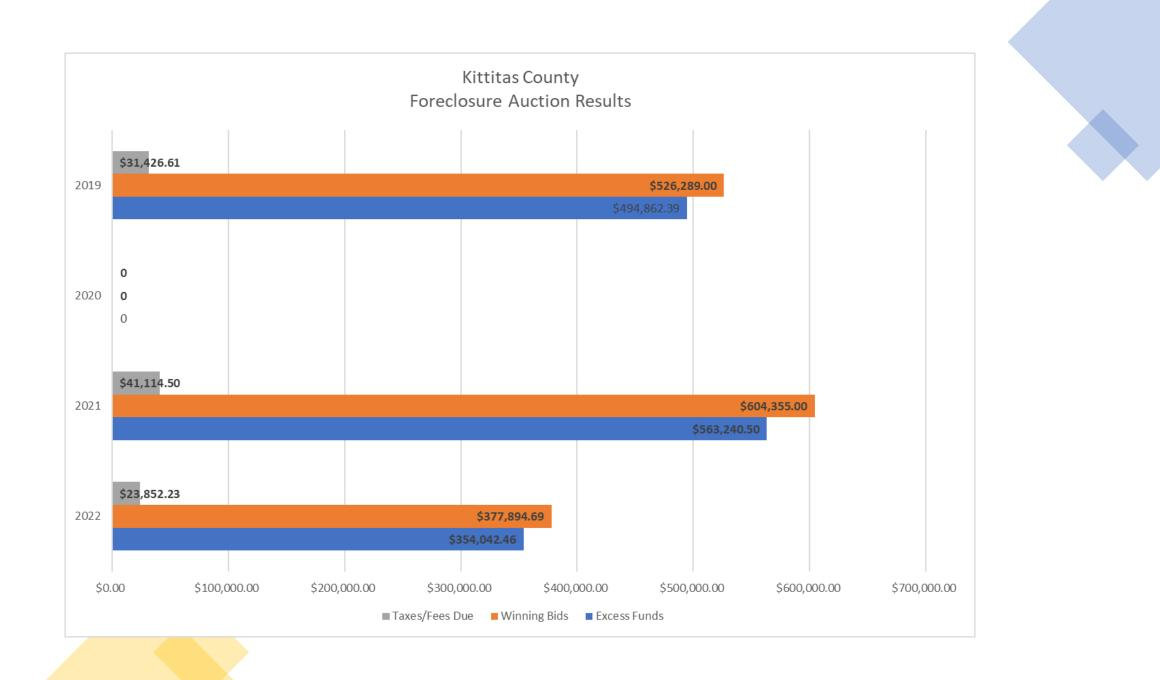
ADMISSIONS TAX ANNUAL COLLECTION

■ 2018 ■ 2019 ■ 2020 ■ 2021 ■ 2022 ■ 2023



1





Foreclosure and Distraint

Foreclosure 2023

- Delinquent Postcards sent May 2633 Parcels at \$10 Each
- Certificate of Delinquency filed June 5 6 Parcels
- As of September 30th, 2023 3 Parcels have been redeemed
- Pre-foreclosure 2024- 131 Parcels, charged \$100 pre-foreclosure fee. Letters were sent to taxpayers on 9/14.
 - As of October 11th, 55 parcels have been paid.

Distraint Personal Property Business 2023

- Delinquent Postcards sent May 152 Parcels
- Liens filed June 11 Parcels
- As of September 30th, 2023 7 Parcels have been redeemed. Currently, \$11,365.55 in Delinquent taxes
- 3 mobile homes are currently set to go to auction in November